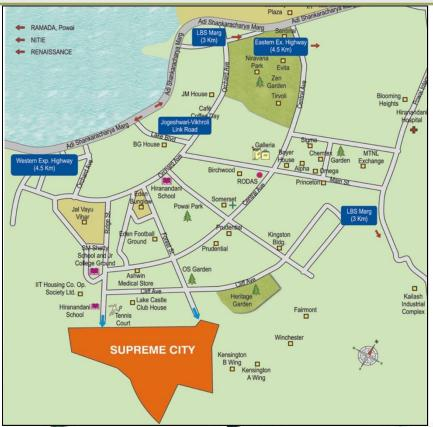



Note: Distances are from site





# **Location Map - Supreme City**



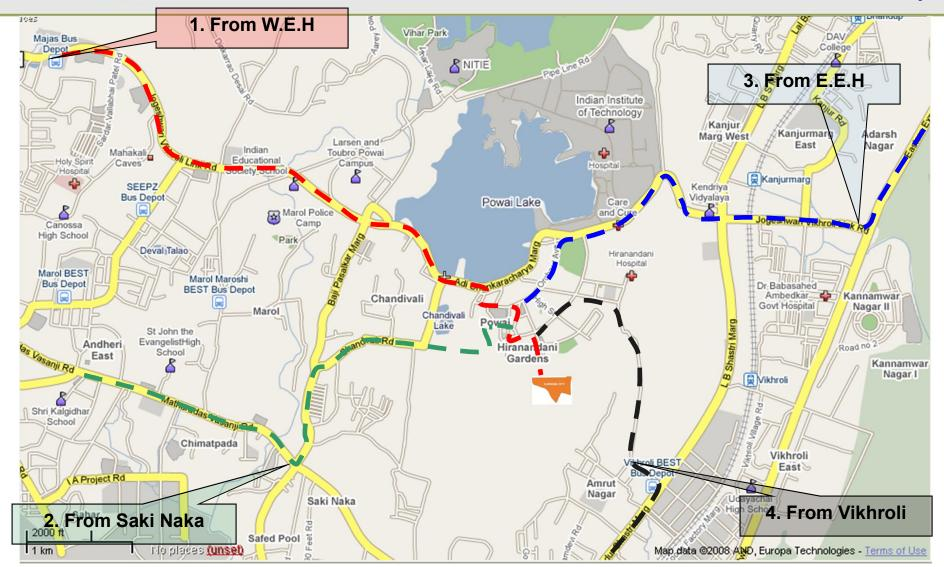


Actual view of Powai showing location of Supreme City

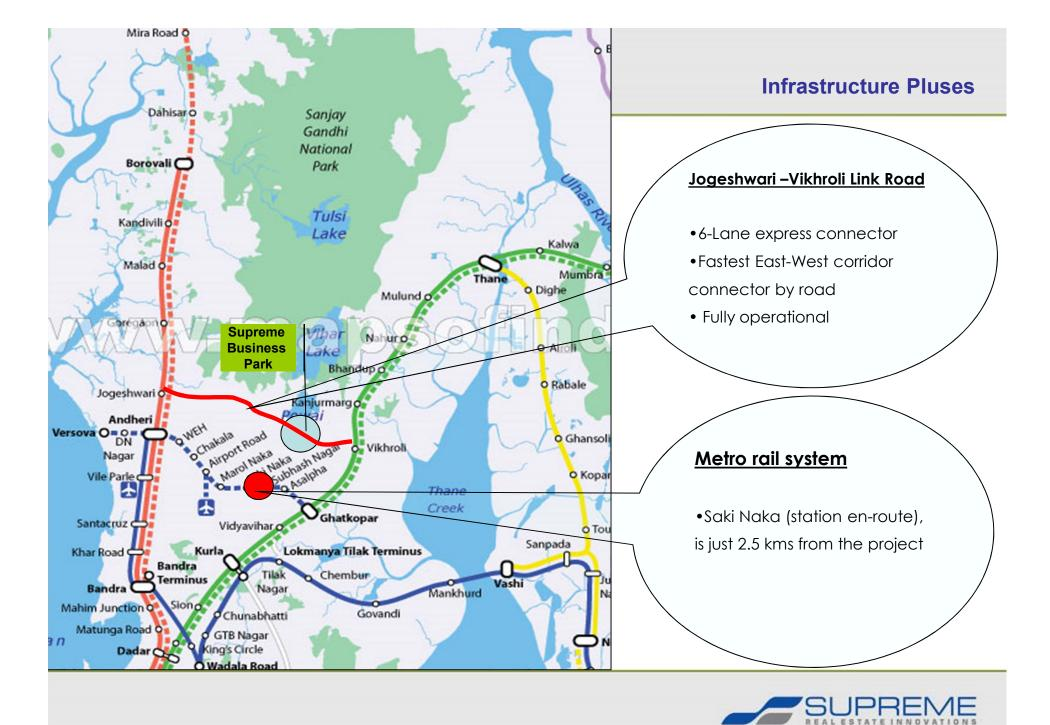




# **Route Map**











# **Supreme Business Park**









## **Campus Style Development**

This 3-Stack architecture is a 1.2 million sq. ft. Campus Style Development divided into two wings where one is cantilevered on the lake.

## Highlights:

- An overall height of 88 meters
- 20 levels including 4 levels of car park
- Each stack is interspaced one above the other with approx. 20 feet gap
- Supported by 6 cores comprising of utility areas
- Large floor plates ranging from 30,000 sq. ft. to 95,000 sq. ft.







# Parking Bay

- 4 levels of car parks per wing
- More than 2,00,000 sq. ft. to accommodate over 950 cars
- Separate parking for visitors












## **Plethora of Amenities**

- Fine dine restaurants with an unmatched view
- Football ground
- Banquet hall for corporate events





# **Scenic Splendour From Your Workstations**



#### **Office Gardens**

- 30 meters wide attached terraces commanding a height of 15 meters
- An ideal setting for cafeterias and sitouts
- · Accessible through adjoining office areas

#### **Balconies**

- Landscaped viewing galleries adjacent to workspaces
- Width of 3 meters running the entire length of 160 meters
- · Connectivity to the attached terraces


#### **Terraces**

- 7 meters to 18 meters high terraces
- Area ranging from 750 sq. meters to 2500 sq. meters per terrace





# **Meet the Leisure Side Of Your Business**







### **Full-fledged Campus Environ**

- Food Courts
- · Day Crèche

#### **Recreational Pluses**

#### **Health Club**

- Gymnasium
- · Steam & Sauna

#### **Leisure Pluses**

### **Central Plaza & Promenade**

- Pedestrian Ramps
- Large Landscaped Terraces
- Waterfall

### Lake Café

- Overlooking the Lake
- Multiple Access Points









# **An Expression of Opulence**

- 25 feet high lobby with an area of 2500 sq. ft.
- Breath-taking view of the captivating lake
- 400 sq. ft. lift lobby
- 6 high-speed elevators per wing







#### Area

Total Development Size	12,00,000 sq. ft.
------------------------	-------------------



#### Structural

- Aesthetic Double Glazed Facade
- Large and Efficient Floor Plates
- Granite/Vitrified flooring and cladding in corridors and main lobby
- Structure designed in accordance with Seismic Zone
- Ear-marked area with additional floor loading capacity for server room



#### **Elevators**

#### **Passenger Elevators**

- 12 High-Speed elevators with capacity of 16 passengers each & speed of 2.5 m/s
- 2 High-Speed elevators with capacity of 8 passengers each & speed of 1.75 m/s

### **Freight Elevators**

• 4 High-speed elevators with load-carrying capacity of 1050 KGs each & speed of 1.75 m/s





#### Power

- 100% power back up with required acoustic treatment for DG sets
- Total power load available for the premises 9997KW
- Typical Office floor voltage 440V
- Number of transformers 12

# Air-conditioning and Fresh Air Supply

- Centralized Air-conditioning with AHUs located on each floor
- Air-conditioning Mechanism Central Chilled water plant
- Fresh Air Supply Rate designed as per ASHRAE Standards







## **Security**

- Electronic Access Control System
- BMS, Fire Alarm System, CCTV & Security Systems
- Security Monitoring Chamber
- · Public Address System
- Emergency Lighting Systems
- Barriers such as landscaping, planters and bollards

## Safety

- Fully Automatic Fire Detection and Suppression system with Sprinklers, Smoke Detectors, Fire Extinguishers, Wet Risers.
- Electrical Sensor Flow Switch on each floor connected to the fire control panel in the security room
- Reels, Yard Hydrants, Fire Fighting Telephone Systems









Corporate Office: 8, Bhawani Service Industrial Estate, 3rd Floor, Opp. I.I.T. Main Gate, Powai, Mumbai 400 076

**Project Office:** Sharma Cottage, Behind Lake Castle & Avalon, Hiranandani Gardens, Powai, Mumbai 400 076

Tel: +91 22 2570 7716 / 17 | website: www.supremebusinesspark.com

**Disclaimer:** This presentation is for guidance only. It is not a legal representation and does not constitute part of an offer or a contract. This presentation is not to be reproduced or copied or made available to others. Design subject to change without prior notice. Proposed development is subject to approval of competent authorities.

